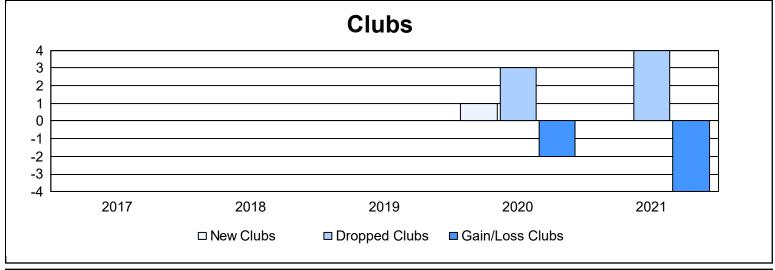
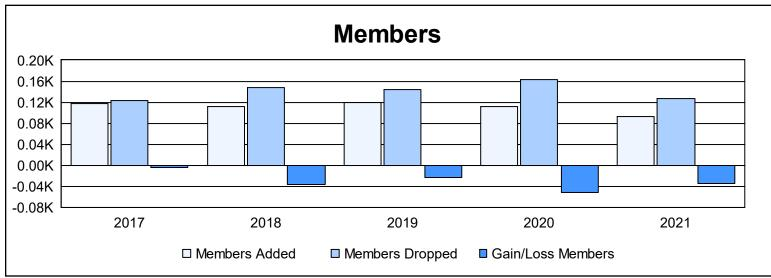
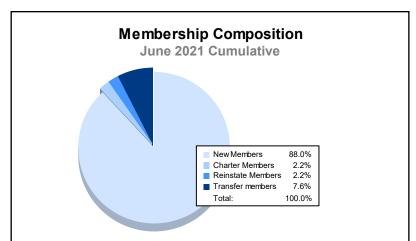
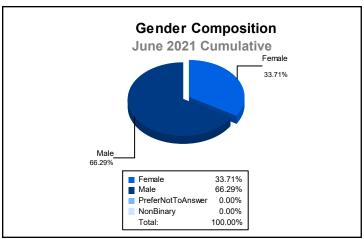
District 105SC As of June 2021 Cumulative

Year	New Clubs	Dropped Clubs	Gain/ Loss Clubs	New Members	Charter Members	Reinstate Members	Transfer Members	Total Member Added	Total Members Dropped	Gain/ Loss Members
2016-2017	0	0	0	104	0	5	9	118	123	-5
2017-2018	0	0	0	96	1	4	10	111	147	-36
2018-2019	0	0	0	111	0	0	8	119	143	-24
2019-2020	1	3	-2	66	24	3	18	111	162	-51
2020-2021	0	4	-4	81	2	2	7	92	126	-34
Average	0	1	-1	92	5	3	10	110	140	-30









MBR0065 Page 2 of 2 5/10/2022 2:55:09AM